

# Smart Switch (2.4GHz)

Model No.: SWR

#### **Features**

- Used to turn on/off LED lights (without dimming function), traditional incandescent lamps, halogen lamps, heaters, electric fireplaces and other traditional appliances
- One controller can be paired with 12 remote (control distance 30m)
- With 2.4G RF two-way communication function, it needs to be used with C2 remote control
- Auto-forwarding: Auto-forward the remote signal to another switch, making the remote control distance infinite
- Support PUSH switch or rocket switch control
- Supports "Tuya Smart" app control (2.4GHz gateway is needed)
- Support Alexa, Google Assistant, Yandex Alice (2.4GHz gateway is needed)



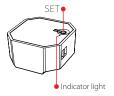
## **Parameters**

Product Name:	Smart Switch (2.4GHz)
Model No.:	SWR
Input Voltage:	AC100~240V 50/60Hz
Output Voltage:	AC100~240V 50/60Hz
Output Current:	Max 10A
Output Power:	1000W-2400W
IP Rating:	IP20
Working Temp.:	-10~40°C

Control Signal:	2.4G + PUSH
2.4G Control Distance:	30m
WiFi Standards:	IEEE 802.11b/g/n 2.4GHz
EMC Standard (EMC):	ETSI EN 301 489-1 V2.2.3 ETSI EN 301 489-17 V3.2.4
Safety Standard (LVD):	EN 62368-1: 2020 + A1: 2020
Radio Equipment (RED)	: ETSI EN 300 440 V2.2.1
Certification:	CE, EMC, LVD, RED

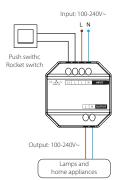




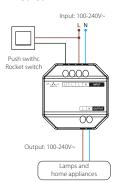


# **Connection Diagram**

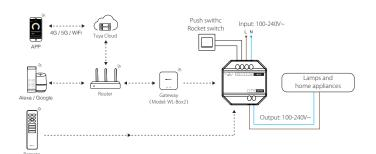
## Method 1



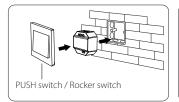
### Method 2

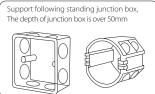


# **Application Diagram**



# **Installation Diagram**





# Compatible with remote control (need to be purchased separately)















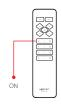


S1W+

# **Linking Code Instructions**



- 1). Activating unlinking mode
  - 1: short press "SET" 1 time, indicator breathing.
  - 2: power off dimmer 10 seconds, power on again.
  - 3: (PUSH switch / Rocker switch) change "OFF" into "ON".



2). Press " I "in any group zones 3 times within 3 seconds, linking is done.

## **Unlinking Code Instructions**



- 1). Activating unlinking mode
  - 1: short press "SET" 1 time, indicator breathing.
  - 2: power off dimmer 10 seconds, power on again.
  - 3: (PUSH switch / Rocker switch) change "OFF" into "ON".



 Press " I "in correspond group zones 5 times within 3 seconds, unlinking is done.

Attention: Linking or Unlinking must be in same group.

## **Transmitting function instruction**

Devices can transimit signal to another one if there is new device within 30m, countless control distance by auto transmitting.



Attention: All "Smart Switch" must be linked with one remote.

## Notice

- 1. Please turn off power supply before installation.
- 2. Please ensure input voltage to be same as requirements from device.
- 3. Don't disassemble device if you are not expert, otherwise it will damage it.
- Please do not use the light in the place with widely range metal area or strong electromagnetic wave nearby, otherwise, the remote distance will be seriously affected.

#### Made in China



