

# 2.4GHz Wireless Dimming (RGB+CCT)

Model No.: PUSH2

#### Features

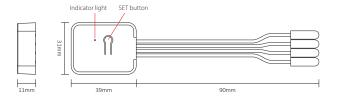
MiBoxer Wireless Dimming features an easy connection to the PUSH switch, eliminating the need for tedious installation steps.Easily implement wireless dimming with existing MiBoxer / Mi-Light 2.4G series lamps.The control distance is 30 meters, supports controlling multiple MiBoxer / Mi-Light 2.4G series lamps, and supports controlling the color, color temperature, brightness and switch of the light through the PUSH switch.

- CR2032 battery powered
- No wiring required, easy to implement PUSH switch to wirelessly control the color, CCT, brightness and switch of lights.
- Compatible with MiBoxer / Mi-Light 2.4G series lamps.
- Using 2.4G RF wireless transmission technology, the control distance is 30 meters, and the number of lamps is unlimited.
- Supports 4096 levels of smooth dimming, the lowest brightness is 0.1%.
- Dimming range: 0.1%-100%

### **Product Parameters**

Product Name: 2.4GHz Wireless Dimming (RGB+CCT)	
Model No.:	PUSH2
Input Voltage:	3V (CR2032*1PCS)
Transmitting Power:	6dBm
RF:	2.4GHz
Control Distance:	30m
IP Rating:	IP20
Working Temperature:	-10~40°C
Standby Power Consumption:	<3µA

Dimming Grayscale:	4096 Levels
Dimming Range:	0.1%-100%
EMC Standard (EMC):	ETSI EN 301 489-1 V2.2.3 ETSI EN 301 489-3 V2.1.1
Safety Standard (LVD):	EN 61347-1: 2015+A1:2018 EN 61347-2-11:2001+A1:2019
Radio Equipment (RED):	ETSI EN 300 440 V2.2.1
Certification::	CE, EMC, LVD, RED



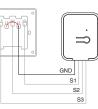


# **Connection Diagram**

PUSH Switch (Requires separate purchase)



ON / OFF / Brightness



Control Distance30m

MiBoxer 2.4G Series Lighting and Controllers

## **Install batteries**



Open battery cover

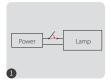


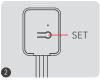
Install CR2032 battery (Requires separate purchase)



Close the battery cover

# **Linking Code Instructions**







Power off, then power on again after 10 seconds

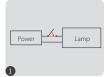
Short press the "SET" 3 times within 3 seconds

The lamp flashes slowly 3 times, indicating successful linking



If the lamp does not flash slowly, the code binding failed, please re-perform the above steps. (Note: Already coded lamps cannot be coded again)  $_{\circ}$ 

# **Unlinking Code Instructions**



Power off, then power on again after 10 seconds





Short press the "SET" 5 times within The 3 seconds indi

The lamp flashes quickly 10 times, indicating successful unlinking



If the light does not flash quickly, the code clearing failed, please perform the above steps again. (Note: Already coded lamps cannot be coded again)  $_\circ$ 

### **Dimming control**

#### ON/OFF/Brightness

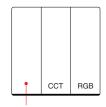
Short press to turn on/off the light, long press to adjust the light brightness.

#### CCT

Short press to switch to white light, long press to adjust color temperature.

#### RGB

Short press to switch to colored light, long press to adjust the light color.



ON / OFF / Brightness

## Notice

- 1. Please do not use it in a humid or high temperature environment for a long time. When not in use for a long time, please remove the battery and store it in a dry, static-free environment.
- Do not use it in an environment with a large area of metal or near strong electromagnetic waves, otherwise the control distance will be seriously affected.



Made in China