

40W RGB+CCT Panel Light

Model No.: FUTL01 / FUTL02

Features

40W RGB+CCT Panel Light is made of Aluminum Alloy+LGP+diffuser plate. It's with full-sealed design with anti-moisture and anti-mosquito. Beam angle is 160 degree; The light is smooth without flickering,flare and dark space. Widely used on hotel, restaurant, exhibition center and office, etc.



16 Millions of colors to choose



Κ

2.4G

◎ #

Beam Angle 160°



Smartphone APP control (2.4GHz gateway is needed)

2.4G RF wireless transmission technology



Support third party voice control (2.4GHz gateway is needed)



Dim brightness/ Saturation



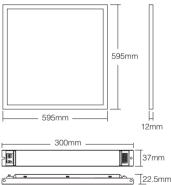
Remote control Control distance 30m

Parameters

Model No.: FUTL01 / FUTL02 Input Voltage: AC180~240V 50/60Hz Power: 40W Working Temperature: -20~60°C Color Temperature: 2700K~6500K Luminous Flux: 2800LM Light Efficiency: 70LM/W

UGR: <19 CRI: >80 PF: >0.9 Lifespan: 50000h Beam Angle: 160° RF: 2.4GHz Remote Control Distance: 30M

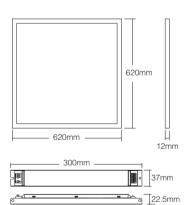
Product Size:



Model No.: FUTL01

Connection Diagram

Product Weight: 3.05kg



Model No.: FUTL02 Product Weight: 3.37kg

• GND⊕ Input: R Red В Blue • N AC180~240V CW White LED+ Black ww Yellow G Green H Πīc

Link/Unlink

Compatible with these remote controls (Purchased separately)





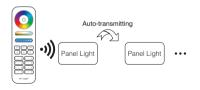
Lighting can be working after linking with remote; for more details, pls read the remote instruction.

Dynamic Mode Sheet

Number	Dynamic Mode	Brightness	Speed	Saturation
1	Colors gradual change			Adjustable
2	White light Gradual change			Unadjustable
3	RGB gradual change			
4	Seven colors jump to change			
5	Jump to change randomly	Adjustable	Adjustable	Adjustable
6	Red light gradual change +Flash 3 times			
7	Green light gradual change +Flash 3 times			
8	Blue light gradual change +Flash 3 times			
9	White light gradual change +Flash 3 times			Unadjustable

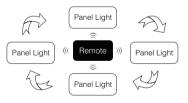
Auto-transmitting Diagram

One panel light can transmit the signals from the remote control to another panel light within 30m, as long as there is a panel light within 30m, the remote control distance can be limitless.



Auto-synchronization function

Different panel light can work synchronously when they are started at different times, controlled by the same remote, under same dynamic mode and with same speed, and within 30m distance.



Attention

- 1. Please read the instructions carefully, and make sure the environment is suitable for the installation.
- 2. The products is only for indoor using.
- 3. Please don't install the lighting fixtures on the areas with hot steam and corrosive gas.
- 4. Please do not use the lighting fixtures in the place with widely range metal area or strong
- electromagnetic wave nearby, otherwise, the remote distance will be seriously affected. 5. Non-specialized person do not dismantle the lighting fixtures, otherwise it will damage the lighting fixtures.

Maintenance Considerations

- 1. Please switch off the power before cleaning the lighting fixtures
- Please clean the lighting fixtures with dry duster cloth; do not use chemical and corrosive materials to clean the lighting fixturesp.

